August 14th 2023

#### Contents

General	. 1
Copyright Notice	. 1
End User License Agreement	. 1
Revision History	. 2
Installation Instructions	13
Finding the Current Software Version	13
Downloading the Software Update	15
Installing the Software Update	19

## <u>General</u>



This document is provided in conjunction with the "hex" file BINF0447.hex, which comprises the executable code for the following Infinity System Control model numbers:

- SYSTXCCITC01-B
- SYSTXCCWIC01-B
- SYSTXCCICF01-B
- SYSTXCCWIF01-B

This software is ONLY compatible with these model wall controls.

Detailed instructions on uploading this software into the Infinity System Control are included in this document. The software release package is available through this link:

http://cacbdpapps.net/marketing/eula/Infinity System Control V0447 EULA.html

**Note:** This software is for the Series B controls only. The Series A controls cannot use Series B software and vice-versa.

## **Copyright Notice**

Carrier Corporation is the copyright owner of this material. Copyright laws and international copyright treaties, as well as other intellectual property laws and treaties protect this software update package. User may not and shall not copy or otherwise reproduce or make available to any other party any part of or the entire software update package. The User may, however, make one (1) copy of Software for backup or archival purposes.

## End User License Agreement

The user MUST read and accept the **End User License Agreement** included with this software package BEFORE downloading and using this software update package. If you do not accept the End User License Agreement, this software package must be deleted from your computer.

August 14<sup>th</sup> 2023

## **Revision History**

## Version 4.47 (August 2023)

Version 4.47 software includes the following updates to the Series B Carrier® Infinity® System Control:

- Integrate New Communicating gas furnace model into the System Control
- Integrate New Communicating Fan Coil model into System Control
- A2L (R454B Refrigerant) Mitigation Response
- Create user adjustable setpoint limits for both heating and cooling
- System monitor to not alert for over-cool to dehumidify while in the Away profile
- Fixed ventilator and humidifier fields on the 'equipment operating status' screen to properly reflect if either accessory is operating
- Improved OTA speed for wall control
- Changed text on UI to "enable/disable" system monitor versus "on/off"
- Improved reference in the 'system malfunction' screen as the originator of the malfunction
- Added more V coil models
- Corrected possible short cycling, cooling call not responding and continuous fan momentarily stopping from version 4.38

## Version 4.38 (April 2023)

Version 4.38 software includes the following updates to the Series B Carrier® Infinity® System Control:

- OpenADR Capable
- End User License Agreement (EULA) update
- Finalize OTA (Over the Air) Status Indicator and OTA Download Details Screen
- System Monitor 140 fix when in Celsius
- Vacation time corrected in app to wall control
- OAT (Outdoor Air Temperature) Enhancement
- Corrected issue with receiving e-mail notifications from the wall control
- Added N-Coil Evaporator Models on coil selection screen

## Version 4.31 (November 2022)

Version 4.31 software includes the following updates to the Series B Carrier® Infinity® System Control:

- Data rate limiting until app usage is active.
- Reminder alerting homeowners that they must download and use the new mobile app (Pop up message reminding users to transition from the legacy app to the newer app).
- System monitor –feature added to alert any potential major issues with temperature control
- Enable/disable for system monitor (provide an option to turn on or off this feature)
- Ability to clear stored Wi-Fi credentials (existing control with new homeowner)
- New Vertex coils added to coil selection screen for refrigerant charging

## Version 4.22 (August 2022)

August 14th 2023

Version 4.22 software includes the following updates to the Series B Carrier® Infinity® System Control:

- Updated cloud connection interface to improve the response time between mobile app and
- Added QR code generation & display support for wall control models.
- Added QR Code feature to access consumer site and release notes directly from mobile device.
- Updated UI Help text for Quiet Mode and Capacity Limiting screens.
- Changed reminder lcon to reminders & alerts where the user can now set Low and High temperature and humidity alert (fault codes 187 – 191) this "trip point" will then send a notification to the end user for an out-of-range condition.
- Added ability to reset equipment reminders via mobile app.
- Updated Filter check logic to operate based on pressure monitor status.
- Addressed the issue to report consistent Energy tracking information between wall control display and mobile app.
- Updates to reflect the accurate Carrier® Infinity® 24/26 ODU configuration when installed with FE4ANF005 model fan coil.

### Version 4.05 (September 2021)

Version 4.05 software includes the following updates to the Series B Carrier® Infinity® System Control:

- Compliance to 802.11n connectivity standard
- With Proteus FER furnace boards, continuous fan (low and medium) now operates at the minimum CFM if requested CFM is below minimum.
- Updated strategy to distribute additional air flow caused by two consecutive limit 33 faults by fully opening dampers for calling zones and distributing any excess airflow to non-calling zones based on the size of the zone.
- With ULN-2 Stage Furnace, a fault 34 results in a high heat cycle lockout for one heating cycle.
- Addressed airflow limited stage downs that occurred with older 2-stage ODUs and v3.94 system control software.

### Version 3.94 (July 2021)

Version 3.94 software includes the following updates to the Series B Carrier® Infinity® System Control:

- Addressed issue where a restart causes BING to lose the equipment configuration for the 2-TON GS3 with FANCOIL model FE4ANB005 combination
- Energy tracking feature is updated to display daily usage values accurately in respective columns
- Updated the blower motor fault type (Code 41) from System malfunction to System fault
- Added support for 802.11n compatible routers

August 14th 2023

- Added capability for resetting reminders via mobile application
- Addressed issue where system could operate in the wrong mode set by the user, resulting in possible over-conditioning.
- Track the cycle and hours of the variable speed operations

Displaying run time hours and Cycles for supported IDU and ODUs is implemented.

• Wall control not clearing the root cause diagnostics on a reset to factory defaults

When the last 10 faults are specified to be factory reset, the last 10 faults and root cause faults recorded will be restored to factory defaults.

• Add 3 buckets for run times and cycles for 2+ stage furnaces

Displaying run time hours and Cycles for Modulating furnace is implemented.

- Addressed the issue to report valid ODU model upon new system installation
- Added feature to configure Low/High Temp and high/low humidity alerts.
- Getting Heat and Cool Set points as 0F,0F in utility Event Notification

If a utility event multi-property with offsets is received, then UI notification will show the actual offsets by which setpoint is being changed.

• Missing parameter log files on cloud

System control now sets Set To Cloud bit only one time for each data file preventing missing files on the cloud.

- Updated the dehumidification airflow logic so that the dehumidification airflow matches the expected airflow.
- Wall Control software has been updated so that old faults having same fault code number will not be shown as active on UI Screen and equipment events packet
- Added improvements to the GeoHP Windup Control
- For some of the faults the text is trimmed on Home screen

"Fixed the issue of fault text being trimmed in the Fault Message Box. Reset MAX\_MSGBOX\_LINE\_LEN to 14."

• Account registration with mobile app using QR Code on GUI

Displays a QR code on the registration info screen. The QR code contains the S/N number, MAC address, and pin number delimited by commas. The code reflects the current screen values. *Note: This feature requires the new mobile app, available soon.* 



August 14th 2023

Changes specific to Infinity® 26 Air Conditioner with Greenspeed® Intelligence and Infinity® 24 Heat Pump with Greenspeed® Intelligence:

• Enhancement: PCM and VFD display - suggest showing "current" and "update"

System Control software has been updated to display fault strings with both base code and expansion codes from PCM.

• If Airflow Setting is changed in system control, it is taking more time to reflect in PCM in some instances

Airflow setting use to take 60+ seconds to update but now it takes 5-10 seconds.

• Change the system control defrost behavior in response to PCM changes

Removed the 5 minute post-defrost shutdown timer for ODU systems to match with an update in behavior on the PCM side.

• Support Stator Heat changes for ODU

Added new CESR Number / File name combos to the lookup map to add support for new ODU class B software

Add new VFDs for ODU OTA update

Added support for the new VFD models with Stator Heat in system control equipment firmware update.

OST and suction superheat for ODU are displayed for both AC and HP

### Version 3.62 (December 2020)

Version 3.62 software includes the following updates to the Series B Carrier® Infinity® System Control:

• Fixed issue that prevents Wi-Fi connection to certain 802.11n-only routers, and a small subset of routers running in a "mixed mode" (802.11b/g/n). Solution is to enable the High Throughput Rates so the control can communicate via 802.11n.

If you are not experiencing connectivity problems, then there is no need to install this update.

#### Version 3.61 (October 2020)

Version 3.61 software includes the following updates to the Series B Carrier® Infinity® System Control:

• Reduced the Maximum Transmission Unit (MTU) to resolve connectivity issues with certain Internet Service Providers.

If you are not experiencing connectivity problems, then there is no need to install this update.

August 14th 2023

### Version 3.60 (September 2020)

Version 3.60 software includes the following updates to the Series B Carrier® Infinity® System Control:

Major updates:

• Some users experienced 3.40 OTA update leading to the screen going blank; wall control then recovers to v3.00 upon forced reboot. The primary cause has been corrected; but additional analysis is in progress to ensure this will not happen in the future.

Minor updates:

- False G-terminal Alerts could be triggered during learning process check, if the system control reads the status inputs from furnace and fancoil before they have been set properly.
- Fix provided in system control, G-terminal status is updated only after reading the control inputs status event from indoor control boards.
- Revised the Capacity Limiting logic to allow for duty cycling the Greenspeed 3 to emulate a capacity lower than the set minimum.
- Resolved issue where cooling demand took a long time (~30 minutes) to start.
- Improved Fault Code handling for Infinity® 26 Air Conditioner with Greenspeed® Intelligence and Infinity® 24 Heat Pump with Greenspeed® Intelligence
  - Fault Codes with differing expansion codes are now considered to be different codes and show up as separate entries in the Last 10 Events screen.
  - Now storing fault description messages in permanent memory to prevent incorrect messages displayed after a wall control reset.
  - If an active 127-EQUIPMENT UPDATE FAILURE fault occurs, it will be cleared after the next successful firmware update.
  - Fixes for mismatched fault code and fault description combinations in the Last 10 Events screen.
  - System control software has been updated to handle empty fault strings on status screens and refrigerant charging screens.
- The defrost on Infinity® 24 Heat Pump with Greenspeed® Intelligence can run longer than 15 mins and will not cause a system malfunction so that heat demand could run afterwards.
- Removed warning for LLV open on Charging screen.
- Help text for cycle counters and run times screens are added for both Air Conditioner and Heat Pump
- Utility Curtailment feature when active will get recorded in Last 10 events screen
- Refrigerant charging pump down statuses were incorrectly displayed. Changes in pumpdown state typically take 5 seconds to reflect the actual state from the outdoor unit; in rapid state change from the ODU, It can take 10 seconds to reflect that state change.
- Fixes for range and toggle button related issues for capacity limiting screens have been made in the system control.
- Corrections to Capacity Limiting minimum demand calculations; now applies the minimum demand limit as a part of the capacity limiting feature as opposed to the previous behavior where a minimum would not be imposed.

August 14th 2023

### Version 3.40 (June 2020)

Version 3.40 software includes the following updates to the Series B Carrier® Infinity® System Control:

Major updates:

The following new features are added for the following outdoor unit models:

- o Infinity® 26 Air Conditioner with Greenspeed® Intelligence
- o Infinity® 24 Heat Pump with Greenspeed® Intelligence
- Quiet Mode
  - The system control now supports the Quiet Mode setting for the outdoor unit. This is a configurable setting that limits the compressor speed to maintain a low level of noise. It is also called Silencer System II<sup>™</sup> feature.
- Capacity Limiting
  - The system control now supports the Capacity Limiting feature for the outdoor unit. This is a user-configurable setting that sets minimum and maximum limits for the Infinity<sup>®</sup> 25/24 with Greenspeed<sup>®</sup> Intelligence operating capacity.
  - Known issues: The outside air temperature range setting can only be set to "Limiting Above" the specified temperature; the capacity limiting feature is not working as expected when the MIN capacity is set to 50%,

Additional updates:

- Energy Estimate calculation issues, causing. energy estimates to appear to be much higher than expected.
  - Energy usage was displayed incorrectly, giving a false reading of estimated energy used. This change is a modification of the conversion of watts to kilo watt hours (KWH). Under energy tracking, in the view energy usage screens, energy used is now displayed in KWH.
- The system control could update the outdoor unit to the same software version if the SD card was not removed after a successful update.
  - Added a periodic check of the SD card contents to see if the files are still valid for update.
- Service Valve Subcool Value displayed value accuracy.
  - System control code is changed to display accurate Subcool values.
- Operating status on the home screen is not aligned with the actual equipment operation.
  - Home Screen equipment operation is now aligned to actual operation.
- Blower RPM shows as 0 when the IDU blower is operating.
  - The Blower RPM value was outputting 0 on the AC/HP checkout screen, so the AC/HP checkout screen has been updated to output the actual Blower RPM value.
- During system installation (learning), system control did not correctly discover the 24VNA624 ODU + FE4ANB005 fan coil combination.
  - Corrected a logic error in the learning process that prevented this valid combination from being recognized.

August 14th 2023

- During checkout mode, received message "Info 104 Low Indoor Temp Zone 2 Aux Heat" on HP's and AC's, cooling and heating mode.
  - The equipment Firmware update failure fault code has been updated from 104 to 127 on the system control and also a fix has been added in the system control for the issue where the equipment firmware update failure was being raised at startup of the wall control.
- Discharge pressure in shown as "----" in AC Status/HP Status screen when the Discharge pressure is valid.
  - The system control has been updated to fix issue where the valid discharge pressure values were shown as invalid on the AC status/HP Status screens.
- When running heat demand for fan coil and Infinity<sup>®</sup> 24 HP with Greenspeed<sup>®</sup> Intelligence combination, the wall control was showing "HP + Electric Heat" even when fan coil is being used to fulfill the demand.
  - The logic was updated for the Infinity<sup>®</sup> 24 HP with Greenspeed<sup>®</sup> Intelligence. Now, the status will be shown correctly, as per the units fulfilling demand.
- System control was showing improper stages and empty values on the "Cycle Counters" and "Lifetime Hours" screens for a 1 Stage ULN furnace.
  - Adjusted both screen layouts to properly account for a 1 Stage Furnace and Input the proper runtime values to the new design.
- Demand not being sent to Infinity® 25/24 with Greenspeed® Intelligence.
  - Updated the capacity clamping function to return the correctly formatted result for the demand calculations.
- Outside Air Temperature (OAT) value is always -12 F and not able to change in capacity limiting Heating screen.
  - With the capacity limiting feature now enabled in system control, the outside temperature should have defaults values of 55 F in heating and 75 F in cooling, the system control has been updated to fix the issue where on some wall controls out-of-limit values were seen.
- ULN 90 Communicating Furnace Control Wall control updates
  - Wall control updated the level of furnace control fault code 26 to malfunction fault and increased the number of re-settable furnace faults from 19 to 20.
- Change default for time synchronization from disabled to enabled.
  - When connected to the server via Wi-Fi, the system control can automatically synchronize the local time based on date/time stamps received from the server. The system control has been updated to make this automatic synchronization the default, so it does not have to be enabled by the installer or homeowner. It can still be disabled, if desired.
- Update equipment run-time parameters in the checkout mode.
  - Additional equipment run-time parameters (Blower RPM, Discharge Pressure, Outdoor Fan RPM, Low Ambient Cooling, AC Line Current, DC Bus Voltage, PFCM Temperature, and IPM Temperature) have been added to the AC/HP checkout mode screen to help the technicians evaluate the system's performance.

August 14th 2023

### Version 3.01 (June 2020)

Version 3.01 software includes the following updates to the Series B Carrier® Infinity® System Control:

Major updates:

- Fixed installation (system learning) issue in which the system control did not recognize the 2 Ton versions of the following AC/HP equipment models, in combination with the FE4ANF002 fan coil:
  - o Infinity® 26 Air Conditioner with Greenspeed® Intelligence
  - Infinity® 24 Heat Pump with Greenspeed® Intelligence

### Version 3.00 (April 2020)

Version 3.00 software includes the following updates to the Series B Carrier® Infinity® System Control:

Major updates:

Supports new AC/HP equipment models:

Infinity® 26 Air Conditioner with Greenspeed® Intelligence Infinity® 24 Heat Pump with Greenspeed® Intelligence

- Key features for new AC/HP equipment:
- System Integration
- Firmware Update of PCM & VFD via system control (OTA & SD Card)
- Enhanced Fault Communication
- Enhanced HP/AC Status Screen
- Refrigerant Charging Update
- Parameter Data Logging
- Improvements to Wi-Fi and general connectivity long-term stability.
- Fixed various minor faults
  - Energy tracking and ENERGY STAR improvements
  - Minor GUI corrections and improvements
  - Fixed GeoHP integration issues
  - Multiple causes of Reboots found and corrected

August 14th 2023

### Version 2.40 (January 2020)

Version 2.40 software includes the following updates to the Series B Carrier® Infinity® System Control:

Major updates:

- Added support for OpenADR2.0b compliance
- Backward compatibility with OpenADR2.0a
- Added support for FER airflow change requirement
- Added fix for the GeoHP Lake loop lockout feature
- GUI updates to support GeoHP Lake Loop
- Fixed various minor faults

## Version 2.00 (August 2018)

Version 2.00 software includes the following updates to the Infinity<sup>®</sup> Series B controls:

Improvements to Wi-Fi/server connectivity

Correctly recognizes wired remote room sensor connected to Zone 1 via 4-zone control

Caching of ENERGY STAR data to prevent data loss

Improved validation for US and Canadian postal codes for weather forecast

Corrections to info help text for various screens

Various minor bugs corrected

## Version 1.32 (March 2018)

Version 1.32 software includes the following updates to the Infinity<sup>®</sup> Series B controls:

Additional furnace coil selection options in learning process when detecting a variable capacity ODU and a furnace.

Added support for variable capacity AC outdoor unit.

Corrected an issue where selecting the furnace coil CHPH\*\*61 when learning with a variable capacity outdoor unit sets the coil factor to 0 instead of 2.02.

August 14th 2023

### Version 1.31 (December 2017)

Version 1.31 software includes the following updates to the Infinity<sup>®</sup> Series B controls:

#### ENERGY STAR<sup>®</sup> Connected Thermostat (CT) Certification Preparation

Data collection and reporting for ENERGY STAR compliance has been updated.

The EPA requires 12 months of data collection before certification may be applied for. That means that the earliest we expect ENERGY STAR certification is January 2019. Note that data for ENERGY STAR certification is collected on an anonymous basis. No personally identifiable information is included, or sent to the EPA.

Note that the EPA has not finalized the ENERGY STAR CT requirements for multi-stage systems like Infinity Systems. Therefore, further updates for collecting ENERGY STAR data may be required.

#### Screen Saver

Corrected a defect where new screen savers were placed on top of old screen savers, creating a double image.

#### "Phantom" Email Notifications

Configuration change emails associated with daily airflow verification tests, usually occurring around 1pm local time, have been suppressed.

### Version 1.30 (November 2017)

Version 1.30 software includes the following updates to the Infinity<sup>®</sup> Series B controls:

#### **Internet Connection Improvements**

Internet connection to the Infinity server is more robust, leading to fewer server disconnects.

Connection to local wireless networks is more robust, leading to fewer local network disconnections.

#### **Occupancy Detection**

On-board occupancy detection algorithm is more responsive to occupancy changes. Changed default occupancy sustaining time to two hours (once occupancy is determined, it maintains for two hours). Previously, the occupancy sustain time was one hour. Unoccupied overrides have been added. Previously, the occupancy algorithm would only override the Away or Vacation activities to the Home activity when occupancy was detected. Now, when the space is detected to be unoccupied, a comfort activity (Home, Wake, Sleep) can be overridden to the Away activity.

A Hold or Hold Until setting temporarily disables occupancy detection.

More information can be found in these sequence of operation descriptions:

Infinity<sup>®</sup> System Control Occupancy Operation

#### Forcing a Reboot

If needed, the homeowner may force a reboot of the wall control by pressing anywhere on home screen and holding for at least 10 seconds.



August 14th 2023

#### **Improved Temperature Compensations**

Corrected a defect in the temperature compensation algorithms causing inaccuracy of up to 3 degrees F.

If an offset has been entered in the field to compensate for this issue, it should be removed when upgrading to Version 1.3 (Version 0130).

#### **ENERGY STAR® Connected Thermostat (CT) Certification Preparation**

Data collection and reporting for ENERGY STAR compliance has been implemented. The EPA requires 12 months of data collection before certification may be applied for. That means that the earliest we expect ENERGY STAR certification is January 2019.

Note that data for ENERGY STAR certification is collected on an anonymous basis. No personally identifiable information is included, or sent to the EPA.

Note that the EPA has not finalized the ENERGY STAR CT requirements for multi-stage systems like Infinity Systems. Therefore, further updates for collecting ENERGY STAR data may be required.

August 14th 2023

## **Installation Instructions**

### Finding the Current Software Version

Before starting the software installation process, the current software version may be determined as follows:

Press menu on the Main screen,

features	Tue 10:32a	
Touch · <i>l</i> t: Go <sub>®</sub>	living room	o 2001 to 76
Home	72	
hold until 1:30p		
back	i	menu

and then the down-arrow to go to the second menu screen.



Touch service icon.



August 14th 2023

Touch model/serial numbers on the resulting screen.

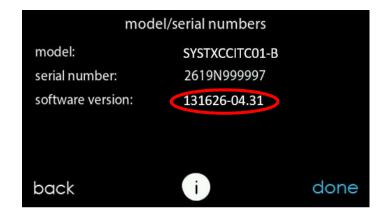
service	
service information	
service reminder setup	
software update	
model/serial numbers	
back i	done

Touch wall control on the resulting screen.

model/serial numbers please select equipment		
wall control	furnace	air conditioner
zone board	no SAM	NIM
back	i	done

View the Software Version number.

Software Version 131626-02.00, for example, is the production software version 2.00, released in November 2022.



August 14th 2023

#### **Downloading the Software Update**

For Series B controls, software updates are provided over-the-air (OTA), or uploaded manually using a microSD memory device. The following instructions apply to the manual update process.

You will obtain best results using a MicroSD card that is between 4GB and 32GB in size, and formatted as a FAT32 device. Any other formatting (NTFS, exFAT, etc.) will result in an error of "please insert MicroSD card."

To perform a control software update, follow these steps:

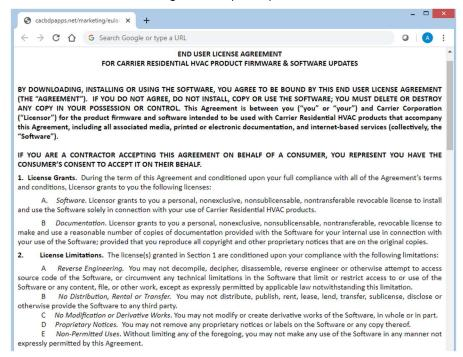
Click on this link to obtain the updated software:

http://cacbdpapps.net/marketing/eula/Infinity System Control V0447 eula.html

If the link does not work properly, copy the link into your browser web address window and open the link.

**NOTE:** You may NOT distribute the software itself. You may only distribute the link to the software, or this document.

Read the End User License Agreement (EULA).



August 14th 2023

• At the bottom of the EULA, choose "Yes" if you accept the agreement. If you do not wish to accept the agreement, you will not be able to download the software update.

**NOTE:** EACH user must accept the EULA each time the software is downloaded. You may NOT distribute the software itself. You may only distribute the link to the software, or this document.

S cacbdpapps.net/marketing/eula/ × +		×
← → C ☆ G Search Google or type a URL	0	:
12. General. The section titles in this Agreement are used solely for the parties' conhave no legal or contractual significance. Any list of examples following "including illustrative and not exhaustive, unless qualified by terms like "only" or "solely." Licen act with respect to a breach by you or others does not waive its right to act w subsequent or similar breaches. No waiver of any provision of this Agreement will be et it is in a signed writing, and no waiver will constitute a waiver of any other provisis same provision on another occasion. If a court of competent jurisdiction holds any terr restriction of this Agreement to be illegal, invalid or unenforceable, in whole or remaining terms, covenants and restrictions will remain in full force and effect and wi affected, impaired or invalidated. You may not assign, transfer or sublicense this Agree this Agreement. This Agreement will be binding upon all successos This Agreement constitutes the entire agreement between you and Licensor with software and merges all prior and contemporaneous communications and prope electronic, oral or written, between you and Licensor with respect to the Software. Licensor in connection with this Agreement must be in writing and will be deemed g day they are deposited in the U.S. mails, postage prepaid, certified or registered, requested or sent by overnight courier, charges prepaid to the address set forth below.	" or "e.g.," sor's failure ith respect ffective unl on(s) or of n, covenant r in part, Il in no way ement or y rs and assig respect to ssals, whet All notices given as of return rece	" is to ess the t or the our gns. the her s to the
I agree to the terms of this License Agreement and desire to access the softwa	re.*	1

Yes

No

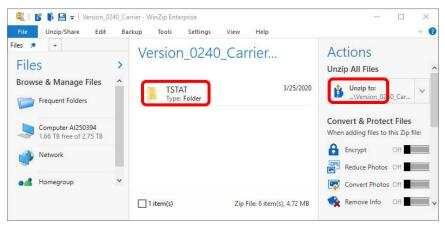
August 14th 2023

• Use the Download link provided in the EULA document to download the software update package.



• Once the file has been downloaded, open it in WinZip. Select the **TSTAT** folder, then the **Unzip to** action.

**NOTE:** The names of the files in the images below are examples, and will change with the latest version numbers.



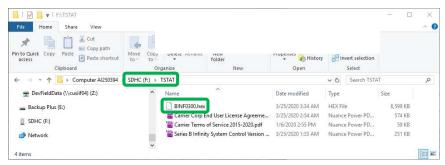
August 14th 2023

• Choose the MicroSD memory device as the location to which to extract the folder from the zip file. This will create a new **TSTAT** folder, or over-write the existing **TSTAT** folder and any files contained within it. Click **Unzip**.

Q Unzip - Version_0240_Carrier.zip		3
$\leftrightarrow \rightarrow * \uparrow $	. > SDHC (F:) > 🗸 🗸	
New folder		* • 🔲 🖵 🔞
<ul> <li>3D Objects</li> <li>Desktop</li> <li>Documents</li> <li>Downloads</li> <li>Music</li> <li>Pictures</li> <li>Videos</li> <li>Windows (C:) (113 GB free</li> <li>Data (D:) (113 GB free</li> <li>Backup Plus (E:) (1.44</li> <li>SDHC (F:) (3.04 GB free</li> <li>MyStuff</li> <li>TSTAT</li> </ul>	SDHC (F:)	
		Unzip Cancel

Verify that the files, including the BINF0405.hex file, have been extracted into the TSTAT folder of the MicroSD device. Note that the "USER" folder is where the photo and schedule files would be stored.

**NOTE:** The names of the files in the images below are examples, and will change with the latest version numbers.



August 14th 2023

Next, eject the MicroSD from the PC and go on to the installation, below.

### Installing the Software Update

• From the **MENU** screen, select the **service** icon.



• Select **software update**. If this option does not appear, your dealer will to need install your software. Contact your dealer for assistance.

service	
service information	
service reminder setup	
software update	
model/serial numbers	
back i	done

• Select update software using MicroSD card.

software update	
update software using MicroSD card	
update software using Wi-Fi	
back i	done

August 14th 2023

• Select system control software update.

*Note:* Some systems may include HVAC equipment capable of accepting a software update, but that is not covered in this document.

update software using MicroSD card		
system control	software update	
air conditioner	software update	
back	i	done

• Plug the MicroSD card into the bottom of the control.

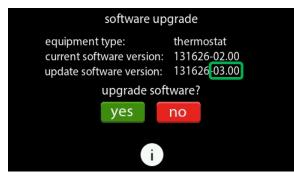
If this screen continues to appear, recheck the device and formatting. See the download section..



• If the .hex file is stored properly on the MicroSD device, this screen will appear. If the screen says, "Please insert MicroSD Device", remove the MicroSD device and re-insert. If it still does not show the screen, below, go back to the download part and retry.

**NOTE:** The names of the files in the images below are examples, and will change with the latest version numbers.

Press **yes** to continue with the software upgrade. The upload and installation will take several minutes.



August 14<sup>th</sup> 2023

• When the software upgrade is complete, a "successful" message will appear.



• The control will perform a restart after the **done** button is pressed.

There will be a longer than normal delay for the wall control to restart since part of the process at this time is the completion of the new software installation. Once the control has successfully restarted, the MicroSD device may be removed.

Carrier
turn to the experts

• This completes the software upgrade process.

You may want to confirm the new software version, as described above.